Our Leadership

Superintendent/President

Jowel C. Laguerre, Ph.D.

Academic & Student Affairs

J. Arturo Reyes Executive Vice President,

Academic & Student Affairs

Maire Morinec Dean, School of Career

Technical Education & Business

ommo

0

<u>o</u>

Rennee Moore Interim Dean School of

Science-Science

Charlene Snow Interim Dean School of

Science-Math

Lily Espinoza Dean, School of Human

Performance & Development

Jeffrey Lamb, Ph.D. Interim Dean School of

Liberal Arts

Thomas Kea, Ph.D. Dean, Vallejo Center

Shirley Lewis, J.D. Dean, Vacaville Center/

Travis AFB

Charles Eason Director, Small Business

Development Center

Robin Darcangelo Director, Financial Aid

& Veterans Affairs

Christie Speck Director, Children's Programs

Barbara Fountain Director of Admissions & Records

Erin Vines Dean, Counseling and DSP

Deborah Mann Director, Workforce

&Economic Development

Mostafa Ghous Director, Student Development

Peter Cammish Director, Research & Planning

Published by The Institutional Research and Planning Office October 2012

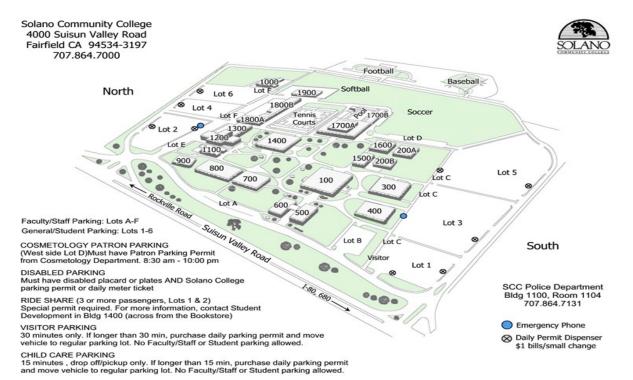








Campus Map



Map Legend

100 Library/Learning Center

200 Children's Programs

300 Mathematics & Science

400 Student Services

500 Business, Computer Science &

Career Technical Education

600 Administration

700 Humanities/ Fine Arts

800 Health Occupations/

Public Safety & Family Studies

900 Faculty Office

1000 Horticulture

1100 Police

1200 Music/Theatre

1300 Fine & Applied Arts&

Behavioral Sciences

1400 Bookstore/Cafeteria/Student Union

1500 Engineering/Math

1600 Cosmetology/Fine Arts

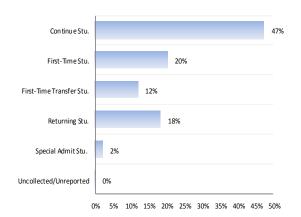
1700 Athletics/Physical Education

1800 Career Technical Education

1900 Facilities/Warehouse

Enrollments Fall 2012

	Number	Percent
Continuing Student	4,742	47%
First-Time Student	2,025	20%
First-Time Transfer Student	1,198	12%
Returning Student	1,836	18%
Special Admit Student	216	2%
Uncollected/Unreported	1	0%
Solano Total	10,018	100%



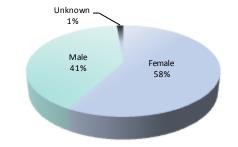
Ethnicity



	Number	Percent
American Indian or Alaskan Native	241	2%
Asian or Pacific Islander	1775	18%
Black Non-Hispanic	1766	18%
Hispanic	2132	21%
White Non-Hispanic	3116	31%
Other	977	10%
Unknown	11	0%

Gender

Number	Percent
5,803	58%
4,086	41%
129	1%
	5,803 4,086



Age

	Number	Percent
Less than 18	363	4%
18-19	2,220	22%
20-24	3,492	35%
25-29	1,356	14%
30-34	726	7%
35-39	475	5%
40-49	758	3% 8%
50 and over	626	6%
81	1	0%
87	1	0%

Full-Time/Part-Time

	Number	Percent
Full-Time (12+ Units)	3435	34%
Part-Time (Less than 12)	6583	66%

Top-20 Degrees-2011

Degree	Total
General Science	139
Liberal Arts and Sciences/Liberal Studies	125
Elementary Teacher Preparation	115
University Studies: Social Science	80
Registered Nursing	70
Business General , Transfer University Studies: Science and Quantitative	57
Reasoning	47
Criminal Justice: Law Enforcement	45
Human Services	45
Criminal Justice: Corrections	38
Psychology	32
Cosmetology	27
Interdisciplinary Studies: Social Science	26
Quantitative Reasoning	25
Social Science	22
Fire Technology	21
University Studies: Arts and Humanities	21
Early Childhood Education	18
Accounting	12
Industrial Biotechnology	12

Transfer Education Planning to UC & CSU

The Transfer Center is a student support service which provides prospective transfer students with direction and assistance in



navigating the transfer process. Obtaining regular counselor assistance with transfer education planning is essential for a successful transition to four-year universities and colleges. Please visit our Center for guidance. We are here to help you! "Student Services Building (400) downstairs in Room #402."

Financial Aid



Year 2011

Student Financial Aid Awards

	Percentage	Average Amount	
	Receiving Aid	of Aid Received	
Federal Grants Aid	33%	4,114	
State/Local Grant Ai	d 54%	839	
Institutional Grant A	id 12%	929	
Loan	4%	3,117	
60% Student	Financial Aid Awards 54%		
50%			
40%			
30%			
20%			
10%	12%	4%	
0% Federal Grants Aid State	e/Local Grant Aid Institutional Grant Aid	Loan	

2012-2013 Tuition and Fees

California Residents	\$46.00 per unit
Health Fee	\$13.00 per Fall & Spring Semesters
	\$5.00 for Summer
Parking Permit Fee	\$20.00 per Fall & Spring Semesters
	\$6.00 for Summer
	Motorcycles excluded
Non-California Residents	\$189.00 per unit
Student I.D. Card Fee	\$5.00-Good for 9 consecutive semesters.
Student Center Fee	\$1.00 per unit for classes

held on SCC campus.

\$10.00 max/yr.